

# Film and Video Editors Labor Market Analysis: San Diego County

March 2018

#### Summary

The following list summarizes findings from the labor market analysis below for Film and Video Editors:

- Between 2017 and 2022, Film and Video Editors are projected to increase by 16 jobs or five percent.
- Employers in San Diego County will need to hire 32 workers annually to fill new jobs and backfill jobs due to attrition such as retirement or turnover.
- Between 2010 and 2017, there was an average of 31 online job postings per year for Film and Video Editors in San Diego County.
- Film and Video Editors earn median hourly earnings of \$28.86, more than the Self-Sufficiency Standard for a single adult in San Diego County, which is \$13.09 per hour.
- According to the California Community Colleges Chancellor's Office Management Information
  System (MIS) Data Mart, there are four Taxonomy of Programs (TOP) codes associated with this
  occupation: TOP 060400: Radio and Television, 060420: Television (including combined
  TV/film/video), 061220: Film Production and 061440: Animation.
- According to the TOP data, four colleges supply the region with awards for this occupation:
   Palomar College, Grossmont College, Southwestern College, and San Diego City College.
- Comparing labor demand (annual openings) with labor supply suggests that there is an oversupply
  for this occupation in San Diego County, with 32 annual openings and 82 awards. Comparatively,
  there are 2,109 annual openings in California and 1,025 completions.
- Between January 1, 2015 and December 31, 2017, the top five employers in San Diego County for this occupation were Servicenow, Filmless, Sony Electronics Incorporated, Direct Cannabis Network, and Fortunebuilders, Inc.
- The typical entry-level education is a bachelor's degree.

This report provides labor market information in San Diego County for the following occupational code in the Standard Occupational Classification (SOC)<sup>1</sup> system:

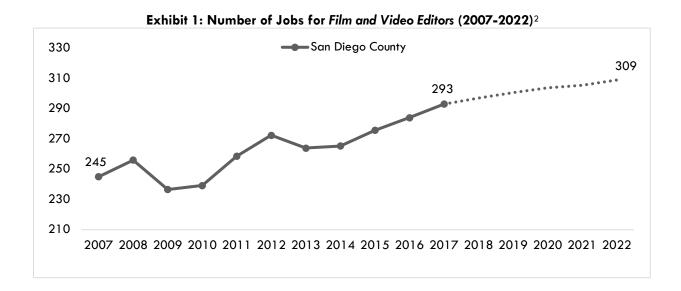
**Film and Video Editors (SOC 27-4032)**: Edit moving images on film, video, or other media. May edit or synchronize soundtracks with images. Excludes "Sound Engineering Technicians" (27-4014). Sample reported job titles include:

- Television News Video Editor
- Tape Editor
- News Videotape Editor
- News Video Editor
- Film Editor

- Electronic News Gathering Editor (ENG Editor)
- Visual Effects Editor (VFX Editor)
- Videographer
- Video Tape Editor
- Video News Editor

#### **Projected Occupational Demand**

Between 2017 and 2022, Film and Video Editors are projected to increase by 16 jobs or five percent (Exhibit 1). Employers in San Diego County will need to hire 32 workers annually to fill new jobs and backfill jobs due to attrition such as retirement or turnover.

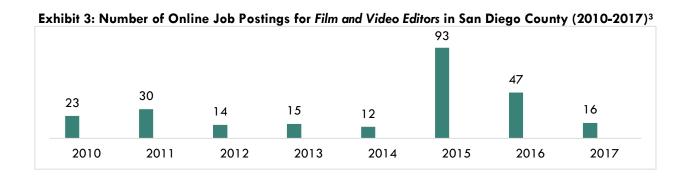


<sup>&</sup>lt;sup>1</sup> The Standard Occupational Classification (SOC) system is used by federal statistical agencies to classify workers into occupational categories for the purpose of collecting, calculating or disseminating data. bls.gov/soc.

<sup>&</sup>lt;sup>2</sup> Economic Modeling Specialists, Int<sup>1</sup>. (EMSI). San Diego (6073). 2018.01 Class of Worker. QCEW + Non-QCEW+ Self-employed. 2007-2022.

#### **Online Job Postings**

Between 2010 and 2017, there was an average of 31 online job postings per year for *Film and Video Editors* in San Diego County (Exhibit 3).



### **Earnings**

Film and Video Editors earn median hourly earnings of \$28.86, more than the Self-Sufficiency Standard for a single adult in San Diego County, which is \$13.09 per hour (Exhibit 4).4



Exhibit 4: Hourly Earnings for Film and Video Editors in San Diego County<sup>5</sup>

 $<sup>^{3}</sup>$  Labor Insight Jobs. Burning Glass Technologies. San Diego, CA. Full years 2010-2017.

<sup>&</sup>lt;sup>4</sup> The self-sufficient wage in San Diego for one adult is \$13.09 (insightcced.org/tools-metrics/self-sufficiency-standard-tool-for-california).

<sup>&</sup>lt;sup>5</sup> EMSI. San Diego (6073). 2018.01 Class of Worker. QCEW + Non-QCEW + Self-employed. 2017-2022.

#### **Educational Supply**

Educational supply for an occupation can be estimated by analyzing the number of related program completers/graduates/awards in San Diego County. According to the California Community Colleges Chancellor's Office Management Information System (MIS) Data Mart, there are four Taxonomy of Programs (TOP) codes associated with this occupation: TOP 060400: Radio and Television, 060420: Television (including combined TV/film/video), 061220: Film Production and 061440: Animation (Exhibit 5).

Exhibit 5: Related TOP Codes in San Diego County

SOC 27-4032: Film and Video Editors
TOP 060400: Radio and Television
TOP 060420: Television (including combined TV/film/video)
TOP 061220: Film Production
TOP 061440: Animation

According to the TOP data, four colleges supply the region with awards for this occupation: Palomar College, Grossmont College, Southwestern College, and San Diego City College (Exhibit 6).

Exhibit 6: Number of Awards (Certificates and Degrees) Conferred by Postsecondary Institutions by Occupation (Program Year 2013-14 through PY2016-17 Average)

	• • •			•
TOP6	TOP6 Title	3-Yr Annual Average CC Awards (PY14-15 to PY16-17)	Other Educational Institutions 3-Yr Annual Average Awards (PY13-14 to PY15-16)	3-Yr Total Average Supply (PY13-14 to PY16-17)
060400	Radio and Television	37	0	37
	<ul><li>Palomar</li></ul>	15	0	
	San Diego City	12	0	
	<ul> <li>Southwestern</li> </ul>	10	0	
060420	Television (including combined TV/film/video)	15	0	15
	<ul> <li>Grossmont</li> </ul>	14	0	
	<ul> <li>Southwestern</li> </ul>	1	0	

061220	Film Production	18	0	18
	San Diego City	18	0	
061440	Animation	12	0	12
	<ul> <li>Palomar</li> </ul>	12		
			Total	82

#### Demand vs. Supply

Comparing labor demand (annual openings) with labor supply<sup>6</sup> suggests that there is an oversupply for this occupation in San Diego County, with 32 annual openings and 82 awards. Comparatively, there are 2,109 annual openings in California and 1,025 completions<sup>7</sup> (Exhibit 7).

Exhibit 7: Labor Demand (Annual Openings) Compared to Labor Supply (Average Annual Awards)

Community Colleges and Other Postsecondary Educational Institutions	<b>Demand</b> (Annual Openings)	<b>Supply</b> (Total Annual Average Supply)	Supply Gap or Oversupply
San Diego	32	82	50
California	2,109	1,025	1,084

Please note: This is a basic analysis of supply and demand of labor for these occupations. This data should be used to discuss the potential gaps or oversupply of workers for these occupations; however, it should not be the only basis for determining whether or not a program should be developed. Additionally, the data does not include workers who are currently in the labor force that could fill these positions or workers that are not captured by publicly available data.

#### **Student Outcomes**

Based on the information available in the CTE LaunchBoard students who took courses in the related TOP codes exhibited the following outcomes (Exhibit 8).

<sup>&</sup>lt;sup>6</sup> Labor supply can be found from two different sources: EMSI or the California Community Colleges Chancellor's Office MIS Data Mart. EMSI uses CIP codes while MIS uses TOP codes. Different coding systems result in differences in the supply numbers.

<sup>&</sup>lt;sup>7</sup> EMSI. San Diego (6073). 2018.01 Class of Worker. QCEW + Non-QCEW + Self-employed. 2017-2022.

## Exhibit 8: Strong Workforce Program Metrics for TOP 060400: Radio and Television in the San Diego-Imperial Region (PY2015-16)

Metric	San Diego-Imperial	California
Number of course enrollments <sup>8</sup>	957	11,398
Number of students who got a degree or certificate <sup>9</sup>	25	153
Number of students who transferred <sup>10</sup>	55	749
Employed in the second fiscal quarter after exit11	55%	66%
Employed in the fourth fiscal quarter after exit <sup>12</sup>	60%	67%
Job closely related to field of study <sup>13</sup>	N/A	N/A
Median earnings in the second fiscal quarter after exit <sup>14</sup>	\$6,794	\$5,487
Median change in earnings <sup>15</sup>	35%	55%
Attained a living wage <sup>16</sup>	52%	27%

#### **Top Employers and Work Locations**

Between January 1, 2015 and December 31, 2017, the top five employers in San Diego County for this occupation were Servicenow, Filmless, Sony Electronics Incorporated, Direct Cannabis Network, and Fortunebuilders, Inc (Exhibit 9).

Exhibit 9: Top Employers in San Diego County for Film and Video Editors

Top Employers			
Servicenow	Gaikai Inc		
• Filmless	Kfmb Stations		
<ul> <li>Sony Electronics Incorporated</li> </ul>	<ul> <li>Newspaper</li> </ul>		
<ul> <li>Direct Cannabis Network</li> </ul>	<ul> <li>Tribune Company</li> </ul>		
<ul> <li>Fortunebuilders, Inc</li> </ul>	<ul> <li>Whitney Bradley &amp; Brown</li> </ul>		

 $<sup>^{\</sup>rm 8}$  The number of enrollments in courses assigned to the TOP code in the selected year

<sup>&</sup>lt;sup>9</sup> The number of unduplicated students who earned a locally-issued certificate, Chancellor's Office approved certificate, associate degree, and/or CCC bachelor's degree in the selected TOP code

<sup>&</sup>lt;sup>10</sup> Students who took non-introductory courses or completed a CCCCO award in the selected TOP code in selected year who subsequently enrolled for the first time in a four-year institution the following year

<sup>11</sup> Among all exiters with a valid SSN, the percentage who were employed two quarters after exiting the Community college system

<sup>12</sup> Among Exiting students with a valid SSN, the percentage who were employed four quarters after exiting the California community college system

<sup>13</sup> Among students who responded to the CTEOS, the percentage reporting employment in the same or similar field as their program of study

<sup>&</sup>lt;sup>14</sup> Among exiting students, the median second quarter earnings one year after the year in which they exited the California community college system

<sup>&</sup>lt;sup>15</sup> Among exiting students with a valid SSN, the percentage change in earnings one year before and one year after exiting the California community college system

 $<sup>^{16}</sup>$  Among completers and skills-builders who exited, the proportion of students who attained a living wage

#### Skills, Education and Certifications

Exhibit 10 indicates the educational attainment for the occupation found currently in the national labor force. There is no typical on-the-job training for this profession. The typical entry-level education is a bachelor's degree.<sup>17</sup>

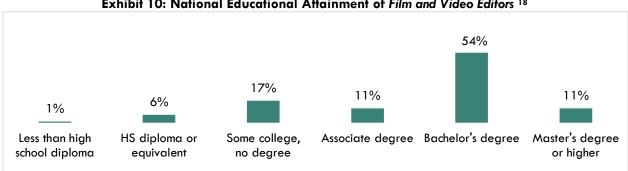


Exhibit 10: National Educational Attainment of Film and Video Editors 18

Exhibit 11 lists the top specialized and soft skills that appeared in online job postings for between January 1, 2015 and December 31, 2017.

Exhibit 11: Top Skills for Film and Video Editors in San Diego County<sup>19</sup>

Specialized Skills	Soft Skills	Software Skills
Video Editing	• Editing	<ul> <li>Adobe Aftereffects</li> </ul>
<ul> <li>Adobe Aftereffects</li> </ul>	<ul><li>Creativity</li></ul>	<ul> <li>Adobe Photoshop</li> </ul>
<ul> <li>Adobe Photoshop</li> </ul>	<ul> <li>Organizational Skills</li> </ul>	<ul> <li>Adobe Acrobat</li> </ul>
<ul> <li>Adobe Acrobat</li> </ul>	<ul><li>Writing</li></ul>	<ul> <li>Adobe Creative Suite</li> </ul>
<ul> <li>Adobe Creative Suite</li> </ul>	<ul> <li>Communication Skills</li> </ul>	<ul> <li>Adobe Illustrator</li> </ul>
Adobe Illustrator	<ul> <li>Team Work/ Collaboration</li> </ul>	<ul> <li>Adobe Indesign</li> </ul>

Tina Ngo Bartel, Director John Edwards, Research Analyst Center of Excellence, San Diego-Imperial Region

tngobartel@miracosta.edu jedwards@miracosta.edu



<sup>&</sup>lt;sup>17</sup> EMSI. San Diego (6073). 2018.01 Class of Worker. QCEW + Non-QCEW + Self-employed. 2017-2022.

<sup>18</sup> Bureau of Labor Statistics, Educational attainment for workers 25 years and older by detailed occupation. bls.gov/emp/ep\_table\_111.htm

<sup>&</sup>lt;sup>19</sup> Labor Insight Jobs. Burning Glass Technologies. San Diego, CA. Full years 2015-2017.